

SLIM LED | MACHINE LUMINAIRE



ΕN



## SLIM LED. FLOOD LIGHTING MADE TO MEASURE.

The SLIM LED is the lighting solution for machines and equipment with space-constraints and limited installation space.

The sleek profile of the luminaire is not one millimeter higher and wider than necessary. The luminous power, in contrast, is tremendous. SLIM LED luminaires are equipped with the latest LED technology. This allows large-scale and powerful illumination of machine workplaces. In addition, the light emission direction can be individually adjusted.

Speaking of individuality: SLIM LED luminaires are available in lengths ranging from 196 to 1176 mm – flood lighting made to measure. This creates flexible usage options in a wide variety of applications, with protection class IP 67, such as:

Machine tools (magazine tools, feeding), sheet metal working (bending, edging, stamping, cutting), saws, printing machines, packaging machines, textile machines, automation technology, image processing, etc. The high-tech aluminum profile effectively protects the LEDs from damage by mechanical influences. Without additional operating devices, the luminaire is directly connected to 24 volt direct current.





## 50,000 HOURS OF LIGHTING EFFICIENCY.

Optimum light is ensured by the latest LED technology – LINEAR-light POWER Flex. The special feature is that the LEDs are attached to a flexible circuit board. The luminaire can be varied in length in increments of 140 mm.

The LEDs have a minimum service life of 50,000 operating hours. This means: 6 years of continuous light without replacing lamps, minimal maintenance costs, and high energy cost savings, as the LED is by far more efficient than an incandescent lamp with comparable luminosity.

A system comparison shows: A 60 watt incandescent lamp provides 11 lumen per watt. LED OSRAM LINEAR-light puts out 50 lumen per watt, which is approximately 5 times more luminous intensity. For this reason, the use of LED technology is also an active contribution to lower energy consumption and electricity costs.



## TOUGH AND RUGGED.

The SLIM LED was created for use under extreme conditions.

Thanks to a high-tech potting compound consisting of premium adhesive resin, the luminaire is absolutely water and dust-tight according to IP 67.

The potting compound is directly applied at Waldmann. For this purpose, a proprietary manufacturing system was developed and implemented in the production operation of Waldmann. In LED technology, the light is produced electronically and not via a glow wire as in conventional lamps. As it requires no glow wire, there is also no risk of breakage due to mechanical strain. SLIM LED luminaires are therefore also absolutely unsusceptible to vibrations and impact.

The profile developed by Waldmann specifically for the SLIM LED is made of anodized and therefore indestructible aluminum. The cable is made of durable polyurethane. The sleek and flat profile allows the SLIM LED to provide optimal light in areas where previously no room existed for the installation of a luminaire.

The SLIM LED is a luminaire that withstands extreme conditions. It's a product made by professionals for professionals.



## THE RIGHT SETTING FOR ANY APPLICATION.




The base version is typically always cast with a high-tech potting compound and is water and dust-tight in accordance with protection class IP 67.



Variant 1 additionally contains a clear acrylic screen to offer protection from coarse mechanical influences – such as metal chips.



Variant 2 is equipped with a brushed acrylic screen. This produces a broadly scattered, diffuse light and prevents glare from reflections.




Another feature option allows the continuously variable adjustment of the lighting direction at an angle of  $\pm$  45°.

The assembly too is done in no time at all – regardless of the variant: The base version is attached to the machine wall by way of two metal tabs. On the rotatable variant, a carrier profile is first installed and the rotating module is then simply snapped into the profile.

The SLIM LED offers extremely flexible use in a variety of applications. It is directly connected to 24 volt direct current. The integrated circuit board matches the connecting voltage optimally to the LED and automatically compensates for voltage fluctuations of +/1 volt.

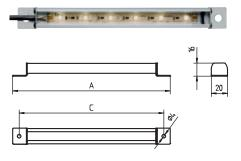
An additional operating device or transformer is not required. As a result, the procurement cost, installation time, and maintenance cost are minimized.

# SLIM LED – THE SPECIAL FEATURES AT A GLANCE.



### SLIM LED

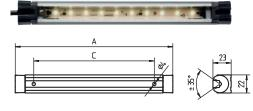
### TECHNICAL DATA



### Connected load Housing Connecting line Angle of reflected beam Lamp cover

Material of side part

Protection rating Protection class 24 V (DC) +/- 1 Volt Anodized aluminum approx. 3.0 m wide-spread Base version: potted Variant 1: clear screen Variant 2: brushed screen rigid metal adjustable polyamide III IP 67





ITEM NO.	DESCRIPTION	TOTAL LENGTH A	OUTPUT	TECHNOLOGY	SCREEN
112 544 000	LIQ 6	196 mm	3.6 watt	adjustable	clear
112 544 005	LIQ 6	196 mm	3.6 watt	adjustable	brushed
112 544 010	LIQ 6	196 mm	3.6 watt	adjustable	
112 545 000	LIQ 6	196 mm	3.6 watt	rigid	clear
112 545 005	LIQ 6	196 mm	3.6 watt	rigid	brushed
112 545 010	LIQ 6	196 mm	3.6 watt	rigid	
112 544 001	LIQ 12	336 mm	7.2 watt	adjustable	clear
112 544 006	LIQ 12	336 mm	7.2 watt	adjustable	brushed
112 544 011	LIQ 12	336 mm	7.2 watt	adjustable	
112 545 001	LIQ 12	336 mm	7.2 watt	rigid	clear
112 545 006	LIQ 12	336 mm	7.2 watt	rigid	brushed
112 545 011	LIQ 12	336 mm	7.2 watt	rigid	
112 544 002	LIQ 24	616 mm	14.4 watt	adjustable	clear
112 544 007	LIQ 24	616 mm	14.4 watt	adjustable	brushed
112 544 012	LIQ 24	616 mm	14.4 watt	adjustable	
112 545 002	LIQ 24	616 mm	14.4 watt	rigid	clear
112 545 007	LIQ 24	616 mm	14.4 watt	rigid	brushed
112 545 012	LIQ 24	616 mm	14.4 watt	rigid	
112 544 003	LIQ 36	896 mm	21.6 watt	adjustable	clear
112 544 008	LIQ 36	896 mm	21.6 watt	adjustable	brushed
112 544 013	LIQ 36	896 mm	21.6 watt	adjustable	
112 545 003	LIQ 36	896 mm	21.6 watt	rigid	clear
112 545 008	LIQ 36	896 mm	21.6 watt	rigid	brushed
112 545 013	LIQ 36	896 mm	21.6 watt	rigid	
112 544 004	LIQ 48	1176 mm	28.8 watt	adjustable	clear
112 544 009	LIQ 48	1176 mm	28.8 watt	adjustable	brushed
112 544 014	LIQ 48	1176 mm	28.8 watt	adjustable	
112 545 004	LIQ 48	1176 mm	28.8 watt	rigid	clear
112 545 009	LIQ 48	1176 mm	28.8 watt	rigid	brushed
112 545 014	LIQ 48	1176 mm	28.8 watt	rigid	

### ACCESSORIES



Operating device for LED machine luminaires

Item no. Connected load Output voltage Power Assembly 209 585 029 120-240 V, 50/60 Hz 24 volt (DC) 20 Watt Clip for top-hat DIN rail

7

#### HEADQUARTERS GERMANY

Herbert Waldmann GmbH & Co. KG Postfach 50 62 78057 VILLINGEN-SCHWENNINGEN GERMANY Telephone +49 7720 601-100 Fax +49 7720 601-290 www.waldmann.com info@waldmann.com

#### FRANCE

Waldmann Eclairage S.A.S. Zone Industrielle Rue de l'Embranchement 67116 REICHSTETT FRANCE Telephone +33 3 88 20 95 68 Fax +33 3 88 20 95 68 www.waldmann.com info-fr@waldmann.com

#### ITALY

Waldmann Illuminotecnica S.r.I. Via della Pace, 18 A 20098 SAN GIULIANO MILANESE (MI) ITALY Telephone +39 02 98 24 90 24 Fax +39 02 98 24 63 78 www.waldmann.com info-it@waldmann.com

#### THE NETHERLANDS

Waldmann B.V. Lingewei 19 4004 LK TIEL THE NETHERLANDS Telephone +31 344 631019 Fax +31 344 627856 www.waldmann.com info-nl@waldmann.com

#### AUSTRIA

Waldmann Lichttechnik Ges.m.b.H. Gewerbepark Wagram 7 4061 PASCHING/LINZ AUSTRIA Telephone +43 7229 67400 Fax +43 7229 67444 www.waldmann.com info-at@waldmann.com

#### SWEDEN

Waldmann Ljusteknik AB Skebokvarnsvägen 370 124 50 BANDHAGEN SWEDEN Telephone +46 8 990 350 Fax +46 8 991 609 www.waldmann.se hk@waldmann.se

#### SWITZERLAND

Waldmann Lichttechnik GmbH Benkenstrasse 57 5024 KÜTTIGEN SWITZERLAND Telephone +41 62 839 1212 Fax +41 62 839 1299 www.waldmann.com info-ch@waldmann.com

#### UK

Waldmann Lighting Ltd. Holme Well Road Middleton LEEDS LS 10 4TQ WEST YORKSHIRE UK Telephone +44 113 2775662 Fax +44 113 277575 www.waldmann.com enquiries@waldmannlighting.co.uk

#### USA

Waldmann Lighting Company 9, W. Century Drive WHEELING, ILLINOIS 60090 USA Telephone +1 847 520 1060 Fax +1 847 520 1730 www.waldmannlighting.com waldmann@waldmannlighting.com

#### CHINA

Waldmann Lighting Shanghai Pte. Ltd. Part A, No. Five Normative Workshop 199 Changjian Road, Baoshan SHANGHAI, P.R.C. 200949 CHINA Telephone +86 21 5169 1799 Fax +86 21 3385 0032 www.waldmann.com s.lo@waldmann.com.cn

#### SINGAPORE

Waldmann Lighting Singapore Pte. Ltd. 168, Jalan Bukit Merah,#04-09B, Connection One, Tower 3, SINGAPOUR 150168 SINGAPOUR Telephone +65 6275 8300 Fax +65 6275 8377 www.waldmann.com sales@waldmann.com.sg